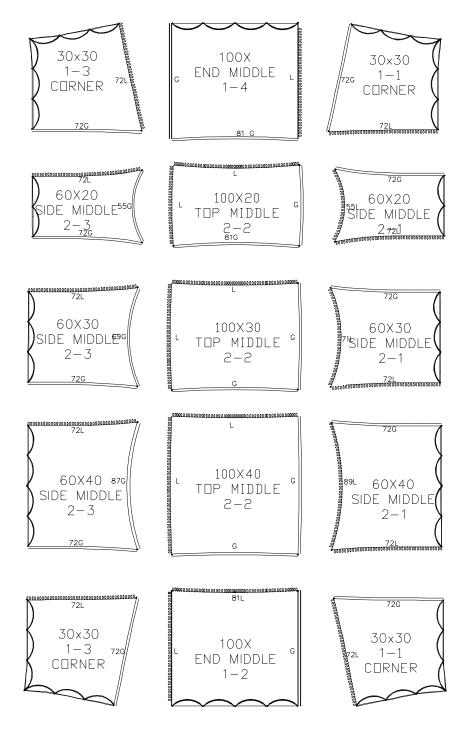

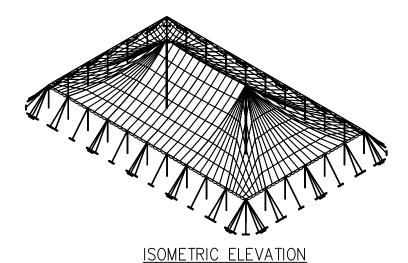
Legend Series 100x Layout

L = LACELINE G = GROMMET

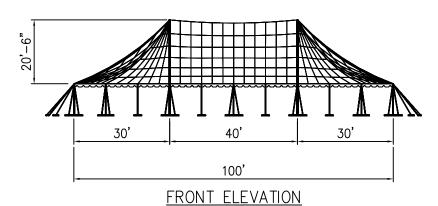


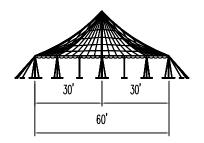
OUTSIDE





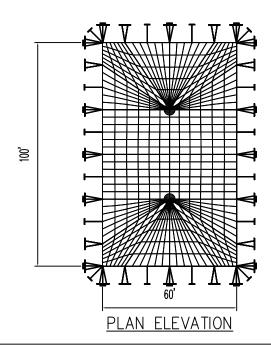
LEGEND 60-80-100-120 100' x 60'





SIDE ELEVATION

= CENTER POLES NOT TO SCALE



ALL DATA AND INFORMATION CONTAINED IN OR DISCLOSED BITHS DOCUMENT IS CONFIDENTIAL AND PROPREITARY INFORMATION OF AZTEC TENTS AND ALL RIGHTS THEREN ARIE EXPRESSLY RESERVED. BY ACCEPTING THIS MATERIAL THE RECIPIENT AGREES THAT THIS MATERIAL AND INFORMATION CONTAINED THEREIN IS HELD IN CONFIDENCE AND IN TRUST ON MINIOR THE CONFIDENCE MINOR TO OTHERS.

FZIEC TENTS

LEGEND SERIES FRAME LEGEND POLE TENT/STANDARD NOW X 60'L LEGEND POLE

REVISION HISTORY

NEV. DESCRIPTION: BY: DATE:

CONFIDENTIAL

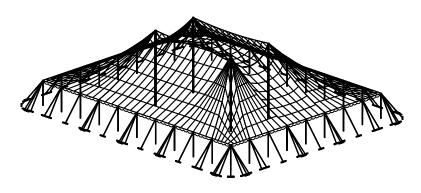
N/A

DATE: 5/27/2016

HUGO.R

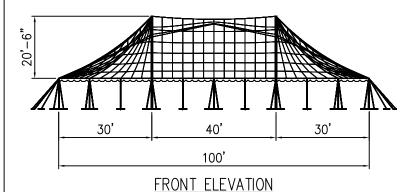
1 OF 1

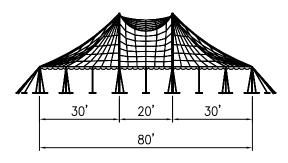
K-cad files\Products\Pole Tent\Legend\60-80-100 LEGEND\RUII DINGS\100x\100x\60 100x\100x\60 10legs Legend dwg 5/27/2016 10:24:57 AM pdfEactory.pc3



ISOMETRIC ELEVATION

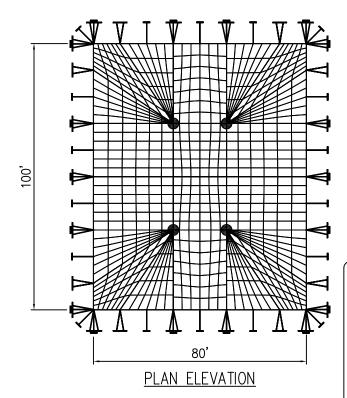
LEGEND 60-80-100-120 100' x 80'





SIDE ELEVATION

• = CENTER POLES NOT TO SCALE



ALL DATA AND INFORMATION CONTAINED IN OR DISC.

THIS DOCUMENT IS CONFIDENTIAL AND PROPRETARY.

INFORMATION OF AZIEC TENTS AND ALL RIGHTS THEI

EXPRESSLY RESERVED. BY ACCEPTING THIS MATERIAL

RECIPIENT AGREES THAT THIS MATERIAL AND INFORM

CA. 90503

AND MILL NOT BE COPIED, REPRODUEDE AND IN

S81—0722

AND MILL NOT BE COPIED, REPRODUEDED.

AND MILL NOT BE COPIED, REPRODUEDED.

AND MILL NOT BE COPIED, REPRODUED.

AND MILL NOT BE COPIED, AND MANO TO ON TO ON THE COPIED.

AND MILL NOT BE COPIED, REPRODUED.

AND MILL NOT BE COPIED, AND MANO TO ON THE COPIED.

AND MILL NOT BE COPIED, AND MANO TO ON THE COPIED.

AND MILL NOT BE COPIED, AND MANO TO ON THE COPIED.

AND MILL NOT BE COPIED, AND MANO TO ON THE COPIED.

AND MILL NOT BE COPIED.

AND MILL N

DESIGN & PRODUCTION

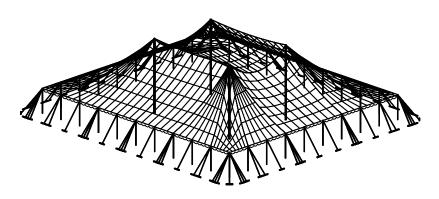
LEGEND SERIES FRAME LEGEND POLE TENT/STANDARD 100W X 80'L LEGEND POLE

REVISION HISTORY
EV. DESCRIPTION: BY: DATE:

CONFIDENTIAL

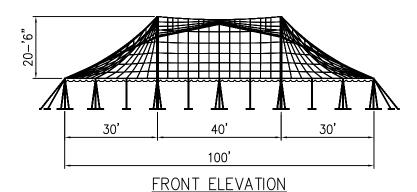
ENGINEER: N/A DATE: 5/27/2016
PAGE: 1 OF 1 DRAWN: HUGO.R

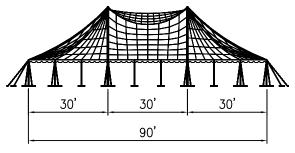
K-\cad files\Products\Pole Tent\Legend\60-80-100 LEGEND\RUILDINGS\100x\100x\100x\10 -20cc 10legs Legend dwg_5/27/2016 10:35:54 AM_pdfEactory.pc3



ISOMETRIC ELEVATION

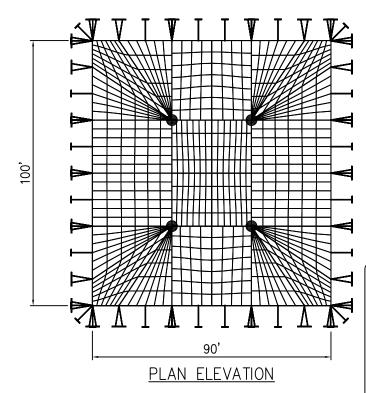
LEGEND 60-80-100-120 100' x 90'





SIDE ELEVATION

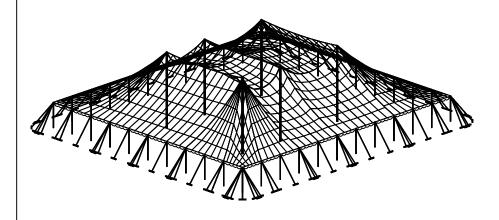
● = CENTER POLES NOT TO SCALE



LEGEND SERIES FRAME
LEGEND SERIES FRAME
LEGEND POLE TENT/STANDAPD
TOWN X 80'L LEGEND POLE
TOWN X 80'L

ENGINEER: N/A DATE: 5/27/2016
PAGE: DRAWN: HUGO.R

K.\cad files\Products\Pole Tent\Legend\\60-80-100 LEGEND\\8111 DINGS\100x\100x\90 30oc Legend dwg. \$/27/2016 10:40:46 AM. pdfEactory pc3



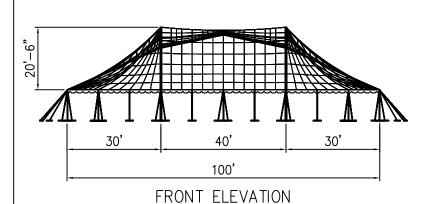
ISOMETRIC ELEVATION

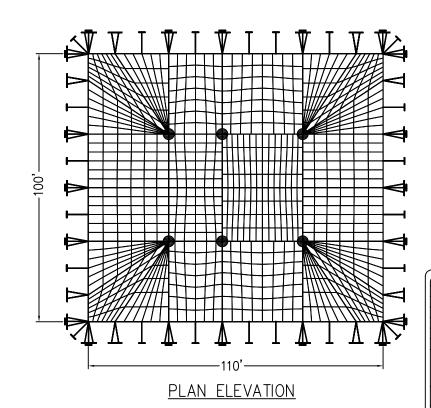
30' 30' 110'

SIDE ELEVATION

● = CENTER POLES NOT TO SCALE

LEGEND 60-80-100-120 100' x 110'





		$\overline{}$					
REVISION HISTORY							
ŒV.	DESCRIPTION	₩	BY:	DATE			
CONFIDENTIAL							
NGINE	ER: [I	DATE: 5	/27/:	2016			

1 OF 1

:\cad files\Products\Pole Tent\Legend\60-80-100 LEGEND\BUILDINGS\100x\100x110 20&30oc 10legs Legend.dwg, 5/27/2016 11:42:09 AM, pdfFactory.pc3

2665 COLUMBIA (800) 228-3687

HUGO.R

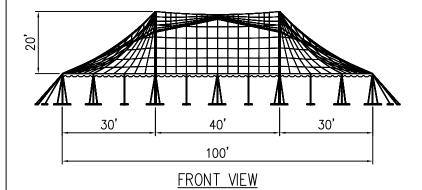
ISOMETRIC VIEW

30' 30' 30' 30' 120'

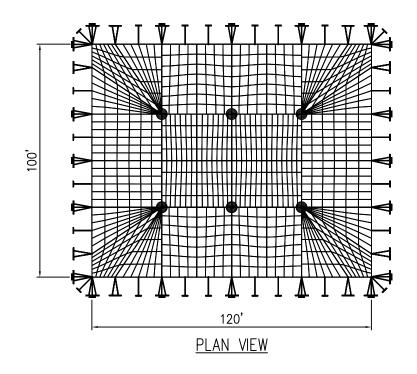
SIDE VIEW

LEGEND 60-80-100-120 100' x 120'

- (1) 100' x 60' 6PC. ENDS (2) 100' x 30' MIDDLE COMPLETE 3PC. (6) 6" ALUM. 2PC. CENTER POLE (8'L 28'-6" / 10'L 30'-6") (44) 2-1/2" ALUM. SIDE POLE (8'L / 10'L) (100) STAKE BAR w/ WEB RATCHET ASSEMBLY (300) DBL. HEADED STAKES

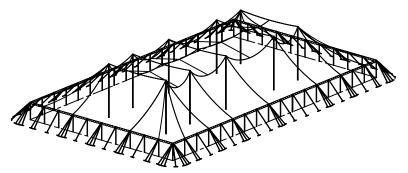


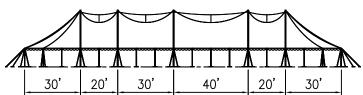
• = CENTER POLES NOT TO SCALE



30'MIDS TENT 100°W

				_ @_			
REVISION HISTORY							
REV.	DESCRIP	TION:	BY:	DATE			
SALES							
ENGINE	ER: N/A		1/29,	/2016			
PAGE:	1 OF 1	DRAWN:	DRAWN: ELVIS				



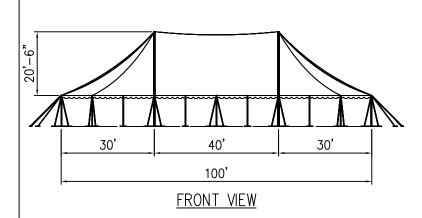


ISOMETRIC VIEW

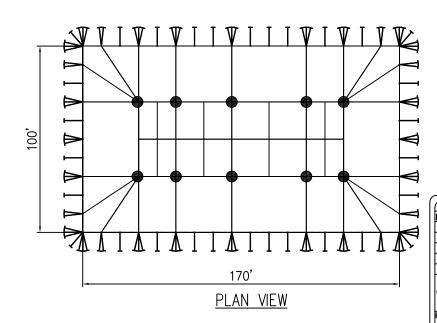
SIDE VIEW

LEGEND 60-80-100-120 100' x 170'

• = CENTER POLES NOT TO SCALE



K-cad files\Products\Pole Tent\Legend\60-80-100 LEGEND\BUILDING\$\100x\100x\100x\170x20'-30'-40'MID\$ dwg. 5/27/2016 1:44:23 PM. pdfEactory pc



ALL DATA AND INFORMATION CONTANED IN OR DISCUSSED INFORMATION OF AZIEC TENTS AND ALL RICHTS HEREIN / EXPRESSLY RESERVED. BY ACCEPTING THIS MATERIAL THE RECIPIENT AGREES THAT THIS MATERIAL AND INFORMATION CONTAINED THEREIN IS HELD IN CONFIDENCE AND IN TRUS AND MILL NOT BE COPIED, REPRODUCED WHOLE OR IN PASS WORLTS CONTENTS REVEALED IN ANY MANOR TO OTHERS.

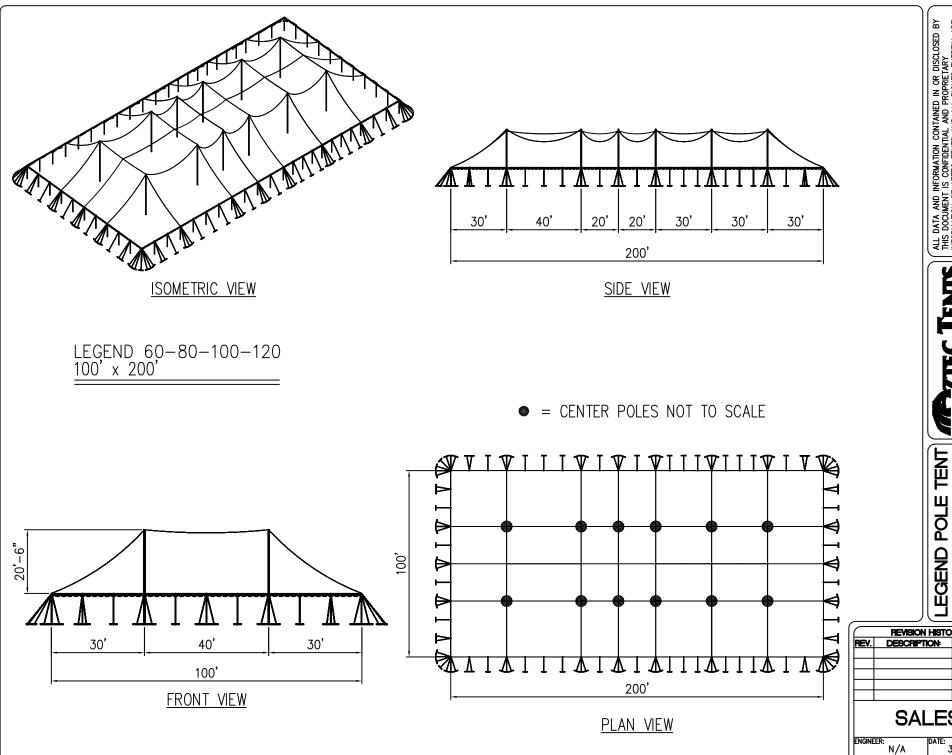
A ZIEC TENTS

LEGEND SERIES FRAME LEGEND POLE TENT/STANDARD TOOW X TO'L LEGEND POLE

REVISION HISTORY
REV. DESCRIPTION BY: DATE:

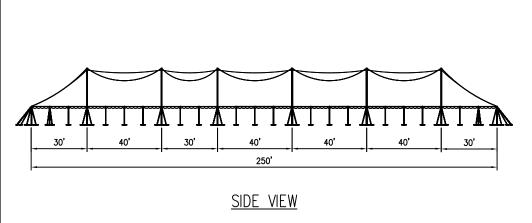
CONFIDENTIAL

ENGINEER: N/A DATE: 5/27/2016
PAGE: DRAWN: HUGO.R



100'W × 200'L LEGEND w/ 20'/30'/40' MIDDLES ART NUMBER: 2XXXXXXXX

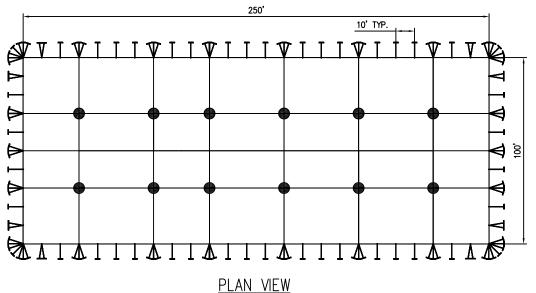
REVISION HISTORY
DESCRIPTION: BY: DATE: **SALES** 3/15/2017 PAGE: 1 OF 1 **ELVIS**

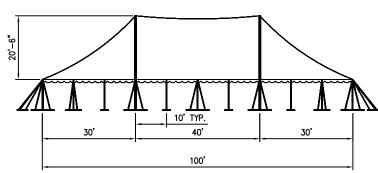


ISOMETRIC VIEW

LEGEND 60-80-100-120 100'W x 250'L x 30'/40' MIDS

= CENTER POLES NOT TO SCALE





FRONT VIEW

		\subseteq		₹					
	REVISION HISTORY								
REV.	DESCRIPTION		BY:	DATE:					
11									
11									
11									
11									
SALES									
ENGINE	EER: N/A	DATE: 2	2/15/2018						
PAGE:	1 OF 1	DRAWN:	ELVIS						

K:\cad files\Products\Pole Tent\Legend\60-80-100 LEGEND\BUILDINGS\100x\100x\250x\30-40 LEGEND.dwg, 3/15/2018 3:50:03 PM

EGEND POLE TENT 100'W × 250'L LEGEND w/ 30'/40' MIDDLES with number: